

Incorporating behaviour into models Challenges and Questions

Ed Hill

Zeeman Institute: Systems Biology & Infectious Disease Epidemiology Research (SBIDER), University of Warwick, UK.

Joint UNIversities Pandemic and Epidemiological Research, https://maths.org/juniper/.





https://maths.org/juniper/ <a>> <a>> <a>>



Previous workshops on modelling behaviour

Modelling Behaviour to Inform Policy for Pandemics



Behaviour and Policy During Pandemics: Models and Methods



Tuesday 2nd November 2021 to Friday 5th November 2021

Background

Over the course of the COVID-19 pandemic, modelling has taken centre stage both in forecasting, policy formulation and in informing the public, featuring prominently in the advice given to government in the UK and beyond. The pandemic has had profound influence on social and economic activity, meaning that different policy interventions such as lockdowns and furlough schemes cannot be seen as merely public health policies or as economic policies in isolation. It is therefore important to better understand how policies interact through intertwined economic and disease dynamics and how different policies must be designed to work together.

Tuesday 22nd February 2022

Background

Over the course of the COVID-19 pandemic, modelling has taken centre stage both in forecasting, policy formulation and in informing the public, featuring prominently in the advice given to government in the UK and beyond. The pandemic has had profound influence on social and economic activity, meaning that different policy interventions such as lockdowns and furlough schemes cannot be seen as merely public health policies or as economic policies in isolation. It is therefore important to better understand how policies interact through intertwined economic and disease dynamics and how different policies must be designed to work together.



Toxvaerd (University

Cambridge)

of

Academic Organiser

Dr Flavio Toxvaerd is a Lecturer at the Faculty of Economics at the University of Cambridge and a member of the Microeconomic Theory Research Group. Flavio holds degrees from the University of Copenhagen (BSc Economics, MSc Economics), the London School of Economics (MSc Econometrics and Mathematical Economics) and the London Business School (PhD Economics) and was awarded a Mid-Career Fellowship by the British Academy (2012-2013).

Research Interests: Microeconomic Theory. Game Theory. Finance. Industrial Organisation. Economic Epidemiology.

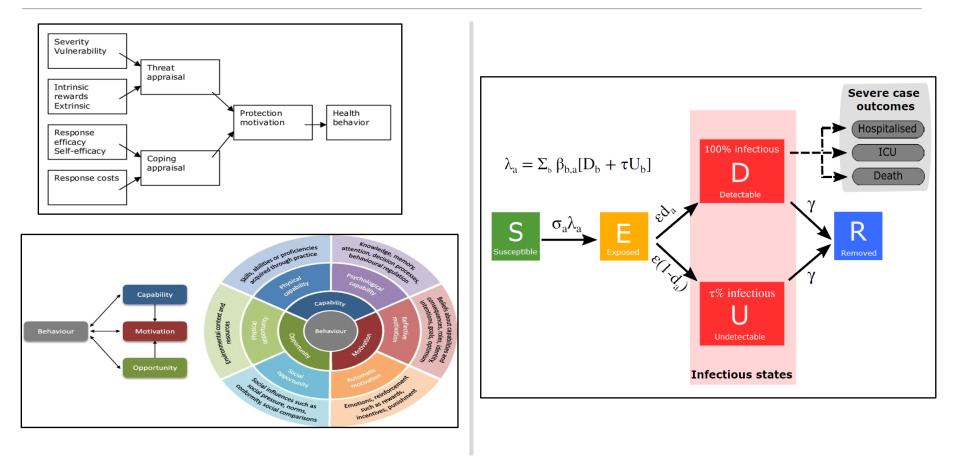
Personal Webpage: https://sites.google.com/site/toxvaerd11/



Workshop on Recent Challenges in Mathematical Epidemiology

27 Sep 2022

The ultimate challenge?



Unifying theoretical frameworks from behavioural science and infectious disease dynamics.



27 Sep 2022

- **1.** Scenario modelling Intervention engagement
- 2. Scenario modelling Contact rates & mobility
- **3. Models with behavioural feedback**
- 4. Behaviour and Policy During Pandemics workshops Themes



27 Sep 202

1. Scenario modelling – Intervention engagement

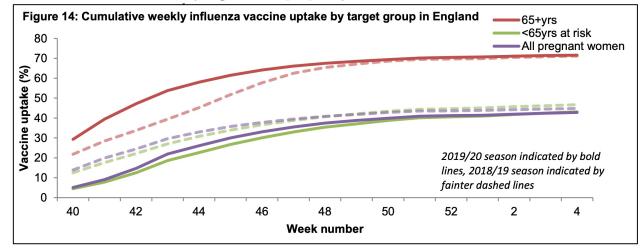
- a) Vaccine acceptability
- b) NPIs in enclosed settings
- c) Adherence
- 2. Scenario modelling Contact rates & mobility
- **3. Models with behavioural feedback**
- 4. Behaviour and Policy During Pandemics workshops Themes



27 Sep 2022

(1A) Vaccine acceptability

For simplicity, we assumed 70% vaccine uptake across all age-groups based on what has been obtainable for vaccines targeting other infections, such as within elder age groups and healthcare workers for the UK seasonal influenza vaccination programme [46]. In practice,



Is it reasonable to "repurpose" intervention response data?



Workshop on Recent Challenges in Mathematical Epidemiology

27 Sep 2022

(1B) NPIs in enclosed settings

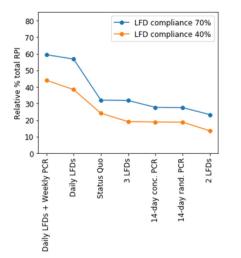
Article | Open Access | Published: 17 August 2021

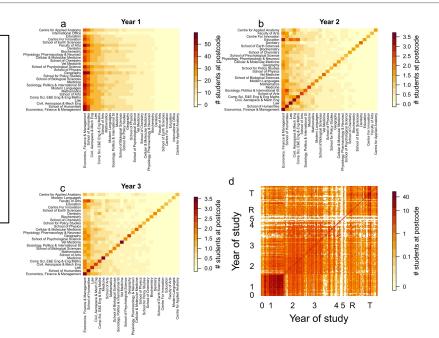
High COVID-19 transmission potential associated with re-opening universities can be mitigated with layered interventions

Ellen Brooks-Pollock , Hannah Christensen, Adam Trickey, Gibran Hemani, Emily Nixon, Amy C. Thomas, Katy Turner, Adam Finn, Matt Hickman, Caroline Relton & Leon Danon

 Nature Communications
 12, Article number: 5017 (2021)
 Cite this article

 8258
 Accesses
 6
 Citations
 103
 Altmetric
 Metrics





C. Whitfield & I. Hall. Social Care Working Group chairs summary of role of shielding. (Annex A) <u>https://assets.publishing.service.gov.uk/government/uploads/s</u> <u>ystem/uploads/attachment_data/file/1043615/S1453_SCWG</u> <u>chairs_summary_of_role_of_shielding.pdf</u>

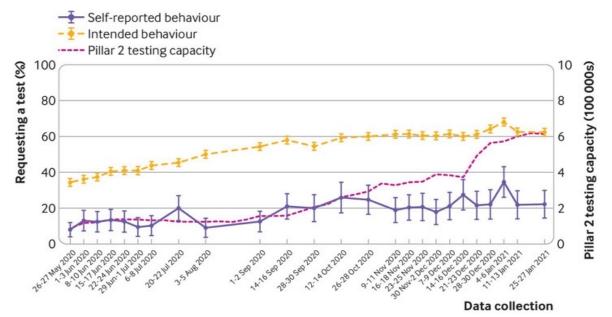
Impact of heterogeneity & what level of detail to include?



27 Sep 2022

(1C) Adherence

Figure: Percentage of people who reported requesting a test after developing COVID-19 symptoms and who reported intending to request a test if they were to develop COVID-19 symptoms.



Reproduced from Smith LE et al. (2021) Adherence to the test, trace, and isolate system in the UK: results from 37 nationally representative surveys. *BMJ*. 372; n608.

How to reconcile intended behaviour vs actual behaviour?



Workshop on Recent Challenges in Mathematical Epidemiology

1. Scenario modelling – Intervention engagement

- 2. Scenario modelling Contact rates & mobility
 - a) Roadmap
 - b) USA COVID-19 Scenario Modelling Hub
 - c) Voluntary risk mitigation

3. Models with behavioural feedback

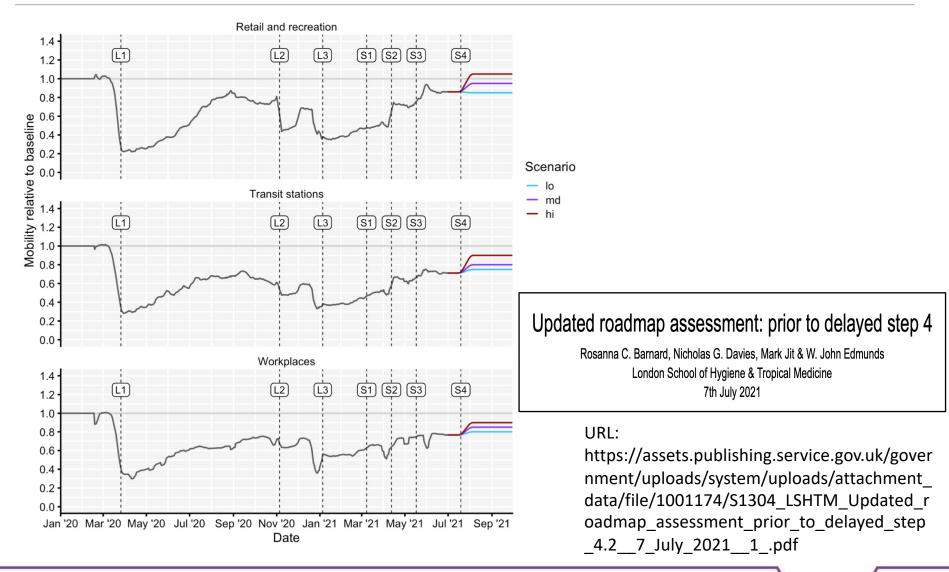
4. Behaviour and Policy During Pandemics workshops - Themes



Workshop on Recent Challenges in Mathematical Epidemiology

27 Sep 2022

(2A) Roadmap modelling

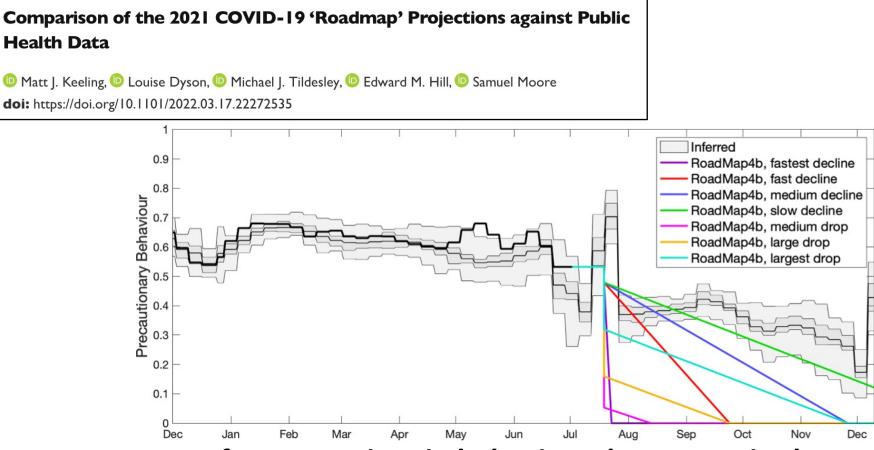




Workshop on Recent Challenges in Mathematical Epidemiology

27 Sep 2022

(2A) Roadmap modelling



How to account for uncertainty in behavioural response in the face of changing restrictions and changing risk?

27 Sep 2022

Workshop on Recent Challenges in Mathematical Epidemiology

@EdMHill

(2B) COVID-19 Scenario Modelling Hub

Borchering et al. (2022) Impact of SARS-CoV-2 vaccination of children ages 5-11 years on COVID-19 disease burden and resilience to new variants in the United States, November 2021-March 2022: a multi-model study. *medRxiv.* https://doi.org/10.1101/2022.03.08.22271905.

Table S2: additional model-specific assumptions including those about nonpharmaceutical interventions (NPIs).

	<u>CU-</u> AGE-ST	<u>JHUAPL</u> _Bucky	<u>JHU_ID</u> <u>D-</u> <u>CovidSP</u>	<u>NotreD</u> <u>ame-</u> FRED	MOBS_NEU - GLEAM_CO VID	<u>UNCC-</u> <u>hierbin</u>	<u>USC-</u> <u>SIkJalpha</u>	UVA-adaptive	<u>UVA-</u> EpiHiper
Model Type	Compart mental	Meta- populatio n compart mental	Meta- populatio n compart mental	Agent- based	Meta- population compartment al	Trajectory tracking (non- mechanistic)	Discrete time heterogeneo us rate compartment al	Meta- population compartmental	Agent-based
Geography	County	County	State	State	County	State	State	County	State
Mobility and contact data	SafeGra ph mobility, POLYM OD contact rates	SafeGra ph mobility, age- based contact matrices	Commuti ng	Google mobility	Google mobility, commuting, flight, age- based contact matrices	Not used	Cuebiq contact scores data to model future NPI changes	Not used	ACS Commute, National Household Travel Survey
NPI relaxation	Maximu m relaxatio n reached	Linear	Linear	NPIs relaxed for the projectio n period	Linear	NPIs held constant	Linear	Linear	NPIs held constant



Workshop on Recent Challenges in Mathematical Epidemiology

(2C) Voluntary risk mitigation

Impact of voluntary risk-mitigation behaviour on transmission of the Omicron SARS-CoV-2 variant in England

[1] Ellen Brooks-Pollock, [1] Kate Northstone, [1] Lorenzo Pellis, [1] Francesca Scarabel, [1] Amy Thomas,
[1] Emily Nixon, [1] David A. Matthews, Vicky Bowyer, Maria Paz Garcia, [1] Claire J. Steves,
[1] Nicholas J. Timpson, [1] Leon Danon
doi: https://doi.org/10.1101/2022.01.26.22269540

Α Meeting people Use of face masks Working from home 1.00 0.75 0.75 Age group Age group <30 <30 30-39 40-49 30-39 0.50 40-49 50-59 50-59 60-69 60-69 0.25 70-79 70-79 Alfeed Hon hon hon hon hon Risk Averting Behaviour Behaviour change C 1.00 D 0.20 Age group Age group 0.75 <30 <30 Proportion 0.50 **5** 0.15 30-39 30-39 40-49 40-49 50-59 0.10 50-59 60-69 60-69 70-79 70-79 0.25 80 or older 0.05 80 or olde 0.00 60.59 30:39 40.49 60.69 10:19 30

Risk Averting Behaviou

Figure 1: Survey responses from ALSPAC (Avon Longitudinal Survey of Parents and Children) and TwinsUK/CSS Biobank. (A): The proportion of ALSPAC respondents (N=2,686) by age group reporting risk mitigation measures during the period 20 December 2021 to 2 January 2022 inclusive. (B): The proportion of ALSPAC respondents who changed their behaviour (meeting people, use of face masks, working from home) due to the announcement of "plan B". (C): The proportion of TwinsUK/CSS Biobank respondents (N=6,155) by age group reporting risk mitigation measures during the period 20 December 2021 to 2 January 2022 inclusive. (D): The proportion of TwinsUK/CSS Biobank respondents who changed their behaviour due to the announcement of "plan B".



Workshop on Recent Challenges in Mathematical Epidemiology

(2C) Voluntary risk mitigation

Impact of voluntary risk-mitigation behaviour on transmission of the Omicron SARS-CoV-2 variant in England

¹⁰ Ellen Brooks-Pollock, ¹⁰ Kate Northstone, ¹⁰ Lorenzo Pellis, ¹⁰ Francesca Scarabel, ¹⁰ Amy Thomas,
¹⁰ Emily Nixon, ¹⁰ David A. Matthews, Vicky Bowyer, Maria Paz Garcia, ¹⁰ Claire J. Steves,
¹⁰ Nicholas J. Timpson, ¹⁰ Leon Danon

doi: https://doi.org/10.1101/2022.01.26.22269540

@EdMHill

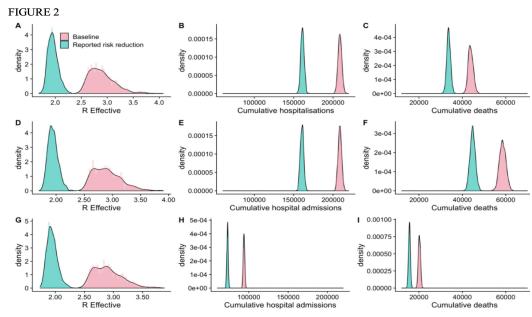


Figure 2: The estimated size of the effective reproduction number (panels A, D, G), cumulative hospital admissions (panels B, E, H) and cumulative deaths (panels C, F, I) with and without reported risk mitigation measures. Panels A, B, C: with a 40% reduction in severity associated with Omicron relative to Delta. Panels D, E, F: with a 20% reduction in severity associated with Omicron relative to Delta. Panels G, H, I: with a 20% reduction in severity associated with Omicron relative to Delta. Panels G, H, I: with a 20% reduction in severity associated with Omicron relative to Delta and assuming that vaccine effectiveness against severe disease is not reduced with Omicron infection. Vaccine distribution as of 26 November 2021.

Workshop on Recent Challenges in Mathematical Epidemiology

27 Sep 2022

(2C) Voluntary risk mitigation

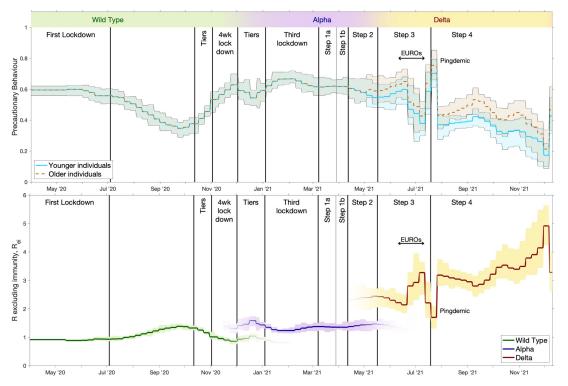


Fig. 1: Changes in the inferred precautionary behaviour from April 2020 to December 2021 (top panel), together with the resultant changes to R excluding immunity for the three main variants (lower panel). Vertical lines indicate the time of key changes to the control measures, while the top bar specifies the dominant variant over time. From May 2021 onwards, we have inferred two levels of precautionary behaviour applying to younger (under 40) and older (over 65) individuals, with those between 40 and 65 scaling between the two.

Do we have the means to parameterise behaviour change attributable to policy vs voluntary action?

🔰 @EdMHill

Workshop on Recent Challenges in Mathematical Epidemiology

27 Sep 2022

1. Scenario modelling – Intervention engagement

2. Scenario modelling – Contact rates & mobility

3. Models with behavioural feedback

- a) Disease awareness
- b) Statens Serum Institut model

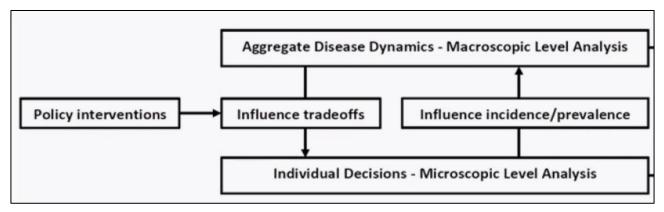
4. Behaviour and Policy During Pandemics workshops - Themes



Workshop on Recent Challenges in Mathematical Epidemiology

27 Sep 2022

Models with behavioural feedback



Schematic by Flavio Toxvaerd

Can these processes be realistically characterised by a unified behavioural science and infectious disease modelling framework?



Workshop on Recent Challenges in Mathematical Epidemiology

(3A) Disease awareness

В

PLOS MEDICINE

🔓 OPEN ACCESS 😥 PEER-REVIEWED

RESEARCH ARTICLE

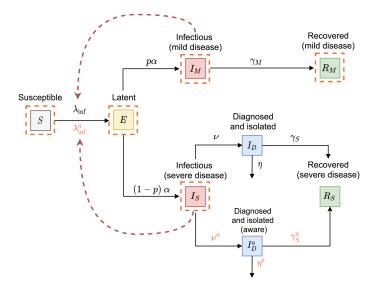
Impact of self-imposed prevention measures and shortterm government-imposed social distancing on mitigating and delaying a COVID-19 epidemic: A modelling study

Alexandra Teslya 💀 🖾, Thi Mui Pham 💀, Noortje G. Godijk 🔯, Mirjam E. Kretzschmar, Martin C. J. Bootsma, Ganna Rozhnova

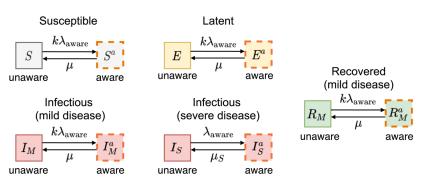
Published: July 21, 2020 • https://doi.org/10.1371/journal.pmed.1003166

Citation: Teslya A, Pham TM, Godijk NG, Kretzschmar ME, Bootsma MCJ, Rozhnova G (2020) Impact of self-imposed prevention measures and short-term government-imposed social distancing on mitigating and delaying a COVID-19 epidemic: A modelling study. PLoS Med 17(7): e1003166. https://doi.org/10.1371/journal.pmed.1003166

A Infection dynamics



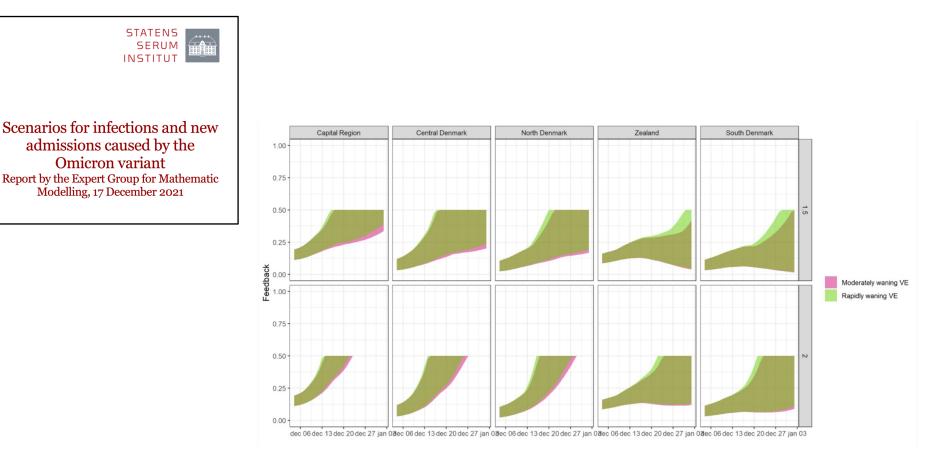
Awareness dynamics





Workshop on Recent Challenges in Mathematical Epidemiology

(3B) Statens Serum Institut model



27 Sep 2022

q

Statens Serum Institut. <u>Scenarios for infections and new admissions caused by the Omicron</u> <u>variant</u>. Report by the Expert Group for Mathematical Modelling, 17 December 2021.

Workshop on Recent Challenges in Mathematical Epidemiology

@EdMHill

1. Scenario modelling – Intervention engagement

- 2. Scenario modelling Contact rates & mobility
- **3. Models with behavioural feedback**

4. Behaviour and Policy During Pandemics workshops – Themes

- a) Data
- b) Model complexity
- c) Informing policy



Workshop on Recent Challenges in Mathematical Epidemiology

(4A) Themes: Data

- Data collection "Striking a balance"
- Pipelines to synthesise a range of data sources
- Format and accessibility
- What already exists that could be used/repurposed/tweaked that would be informative?



Workshop on Recent Challenges in Mathematical Epidemiology

(4B) Themes: Integrated models

- Should behaviour always be included in models?
- > A checklist for constructing an interdisciplinary model?
- Building the team that has the expertise across research disciplines
- Having flexible frameworks to cater for future challenges, when we do not even know what those challenges may be...



Workshop on Recent Challenges in Mathematical Epidemiology

(4C) Themes: Policy

- > Objective matters, Perspective matters
- > What is the end game in the face of uncertainty?
- > Role of the public in the research process Public Involvement
- Scientific communication



Workshop on Recent Challenges in Mathematical Epidemiology

Challenges and Questions

Is it reasonable to "repurpose" intervention response data?

Impact of heterogeneity & what level of detail to include?

How to reconcile intended behaviour vs actual behaviour?

How to account for uncertainty in behavioural response in the face of changing restrictions and changing risk?

Do we have the means to parameterise behaviour change attributable to policy vs voluntary action?

Unifying theoretical frameworks from behavioural science and infectious disease dynamics – The ultimate challenge?



Workshop on Recent Challenges in Mathematical Epidemiology

SBIDER Podcast Hub



Listen to SBIDER Careers:



What are the paths to a research career in epidemiology and infectious disease modelling? What are the day-to-day tasks?

Welcome to SBIDER Careers! In our podcast, we seek insights on these questions and more.



Workshop on Recent Challenges in Mathematical Epidemiology